



Lynx Designers & Creators Pvt. Ltd.

A: A-01 & 02, Sector-67, Noida (U.P.) 201 301

5: 91-120-4525555 STD Code: 0120

E-mail: info@lynxdesigners.com

Web: www.lynxdesigners.com

 Brand:
 Page:
 Size:
 Date:

 Tag
 1
 08-10-21

Customer: File Location:
H&M F:\U00e4Jaswant\U00e4Lynx Desig

PAGE 2/17

Design: Jaswant Merch: Ritu/Neeraj Manufacturers of :

Hang Tags & Graphic Tags • Printed Labels • Woven Labels • Paper & PVC Stickers • UPC Tickets • Tissue Papers • Button Bags • Inserts • Fancy Packaging Boxes • Belly Bands • Pocket Flashers • Self Adhesive Stickers etc.

Save a tree. Don't print this e-mail unless it's really necess

This is confidential information of LYNX and/or its affiliates, and may not be disclosed to third parties or used other then as directed by the disclosing party. The intellectual property contained here in may not be altered, copied, sold or used without perror

HOME96027 FOLDER SEATING AND TABLE ASSEMBLY INSTRUCTION 148,5X210MM

ARTWORK
CREATION DATE: 210105
LATEST CHANGE: 210818

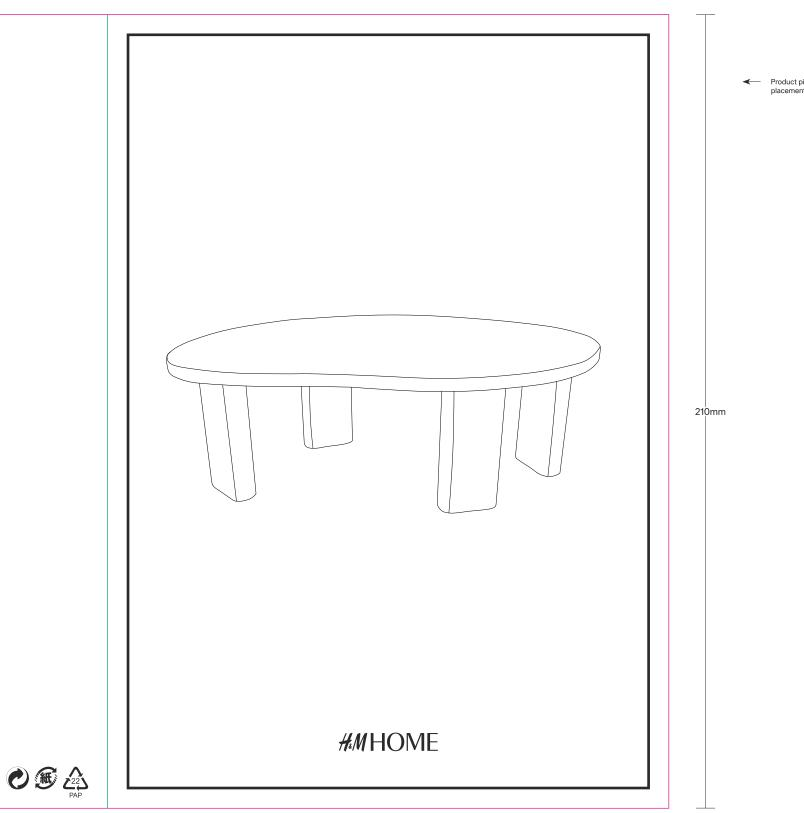
OPTION 1: SEATING AND TABLES

SHEET 1

Printing Inks:

Motel Sofa Table

ront



O/N 207418 P/N 0955892 5

Order number
Products Sales number
and season (variable data)

O/N 110801 P/N 0955892 5



Non- Printing Inks: LINE

Lynx Designers & Creators Pvt. Ltd. •: A-01 & 02, Sector-67, Noida (U.P.) 201 301 •: 91-120-4525555 STD Code: 0120

☐: E-mail: info@lynxdesigners.com
☐: Web: www.lynxdesigners.com

Brand: Page: Size: Date: Customer: File Location: 08-10-21 H&M Tag F:\Jaswant\Lvnx Designers\H&M\HOME96027.cdr

Merch: Ritu/Neeraj Design: Jaswant

Manufacturers of : Hang Tags & Graphic Tags • Printed Labels • Woven Labels • Paper & PVC Stickers • UPC Tickets • Tissue Papers • Button Bags • Inserts • Fancy Packaging Boxes • Belly Bands • Pocket Flashers • Self Adhesive Stickers • to

Save a tree. Don't print this e-mail unless it's really necessary.

This is confidential information of LYNX and/or its affiliates, and may not be disclosed to third parties or used other then as directed by the disclosing party. The intellectual property contained here in may not be altered, copied, sold or used without permit

HOME96027 FOLDER SEATING AND TABLE ASSEMBLY INSTRUCTION 148.5X210MM

ARTWORK CREATION DATE: 210105 LATEST CHANGE: 210818

SHEET 1

Printing Inks:

Motel Sofa Table

Pictogram placement (For warnings and instructions) Variable data (Remove if not needed.)

Extra care Instructions -> (variable data)

PMS Black C

Pictogram placement

GB WIPE CLEAN WITH A DAMP CLOTH. USE ONLY WATER OR A MILD CLEANER. WIPE DRY WITH A CLEAN CLOTH. KEEP AWAY FROM HUMID ENVIRONMENT. FOR INCREASED STABILITY, RE-TIGHTEN THE SCREWS ABOUT TWO WEEKS AFTER ASSEMBLY AND

STABILITY, RE-TIGHTEN THE SCREWS ABOUT I WU WEERS AFTER ASSUMBLE FAMILY WHEN NECESSARY.

AL PASTRONI ME NJË LECKË TË LAGUR, PËRDORNI VETËM UJË OSE PASTRUES TË BUTË. THANI ME LECKË TË PASTËR. MBAJENI LARG AMBIENTEVE TË LAGËSHTA, PËR QËNDRUESHMËRI TË RRITUR, SHTRËNGONI SERISH VIDAT RRETH DY JAVË PAS MONTIMIT DHE KURTË SHIHET E NEVOJSHME.

CAT NETEGEU-LA AMB UN DRAP HUMIT. FEU SERVIR NOMËS AIGUA O UN PRODUCTE DE NETEJA SUJAU. NETEGEU-AMB UN DRAP NET. MANTENIRALLUNYAT D'ENTORNS HUMITS. PER A UNA MAJOR ESTABILITAT, TORNEU A COLLAR ELS CARGOLS APROXIMADAMENT DUES SETMANES DESPRËS DEL MUNTATGE I SEMPRE QUE SIGUI NECESSARI.

CZ OTIREJTE VLHKÝM HADŘÍKEM. POUŽÍVEJTE POUZE VODU NEBO JEMNÝ ČISTICÍ.

CZ OTÍREJTE VLHKÝM HADŘÍKEM. POUŽÍVEJTE POUZE VODU NEBO JEMNÝ ČISTICÍ PROSTŘEDEK. OTŘETE DO SUCHA ČISTÝM HADŘÍKEM. UCHOVÁVEJTE MIMO VLHKOST. PRO VĚTŠÍ STABILITU ŠROUBY ZNOVU UTÁHNĚTE PO DVOU TÝDNECH OD MONTÁŽE A

PRO VEISIS JABILIU U SKOUBY NOVU U JAHNELE PO DVOU I YDNECH OD MONTAZE A DÁLE V PŘÍPADĚ POTŘEBY.

DE MIT EINEM SAUBEREN TUCH FEUCHT ABWISCHEN. NUR WASSER ODER EIN SANFTES REINIGUNGSMITTEL VERWENDEN. MIT EINEM SAUBEREN TUCH TROCKNEN. VON FEUCHTER UMGEBUNG FERNÍALTEN. ZIEHEN SIE DIE SCHRAUBEN CA. ZWEI WOCHEN NACH DEM AUFBAUEN ODER NACH BEDARF NACH, UM DIE STABILITÄT ZU FERIÖLFEN.

ERHOHEN.

ET OLIMU PÜHKIMISEKS KASUTAGE NIISKET LAPPI. KASUTAGE AINULT VETT VÕI ÖRNATOIMELIST PUHASTUSVAHENDIT. KUJVATAMISEKS KASUTAGE PUHAST LAPPI. MITTE HOIDA NIISKES KESKKONNAS. SUUREMA STABIILISUSE HUVIDES PINGUTADA KRUVID UMBES KAKS NÄDALAT PÄRAST KOKKUPANEMIST JA EDASPIDI KUI VAJA ÜLE ES LIMPIAR CON UN PAÑO HÜMEDO. USAR SOLAMENTE AGUA O UN JABÓN SUAVE. SECAR CON UN PAÑO SECO. MANTENER ALEJADO DE LA AMBIENT HUMEDO. PARA MAYOR ESTABILIDAD, VUELVA A APRETAR LOS TORNILLOS DOS SEMANAS DESPUÉS DE MONTAR EL ARTÍCULO Y CUANDO SEA NECESARIO.

FI PYYHI PUHTAAKSI HIEMAN KOSTEALLA LIINALLA. KÄYTÄ AINOASTAAN VETTÄ TAI MIETOA PUHDISTUSAINETTA. PYYHI KUIVAKSI PUHTAALLA LIINALLA. PIÖÄ POISSA KOSTEUDESTA. VAKAUDEN PARANTAMISEKSI KIRISTÄ RUUVIT UUDELLEEN KAKSI VIIKKOA KOKOAMISEN JÄLKEEN JA TARVITTAESSA.

FR NETTOYER AVEC UN LINGE HUMIDE. UTILISER UNIQUEMENT DE L'EAU OU UN PRODUIT NETTOYANT DOUX. SESUVER AVEC UN LINGE PROPRE. TEINA À L'ABRI DE L'HUMIDITÉ. POUR PLUS DE STABILITÉ, RESSERREZ LES VIS ENVIRON DEUX SEMAINES APRÈS LE MONTAGE ET LORQUE CELA EST NÉCESSAIRE.

HR OBRISATI VLAŽYOM KRPOM. KORSTITI SAMO VODU ILI BLAGO SREDSTVO ZA ČIŠĆENJE. OSUŠTIT ČISTOM KRPOM. DRŽITE PODALJE OD VLAŽNE OKOLNE. ZA VEĆU STABILIOST PONOVNO UČVRSTITE VIJKE, OTPRILIKE DVA TJEDAN AKANON SKLAPANJA IPO POTREBI. ERHÖHEN. EE TOLMU PÜHKIMISEKS KASUTAGE NIISKET LAPPI. KASUTAGE AINULT VETT VÕI

HR OBRISATI VLAŽNOM KRPOM. KORISTITI SAMO VODU ILI BLAGO SREDSTVO ZA CIŚĆENJE OSUŠITI ČISTOM KRPOM. DRŽITE PODALJE DO VLAŽNE KOKUJNE. ZA VEĆU STABILNOST PONOVNO UČVRSTITE VIJKE, OTPRILIKE DVA TJEDNA NAKON SKLAPANJA IPO POTREBI.

HJ TORĎLJE TISZTÁRA NEDVES KENDÔVEL. CSAK VIZET VAGY ENYHE TISZTÍTÓSZERT HASZNÁLJON. TÖRÖLJE SZÁRAZRA TISZTA KENDŐVEL NEDVES KÖRNYEZETEKTÖL TÁVOL TARTANDÓ. A JOBB STABILITÁS ÉRDEKEBEN A FELSZERELÉS UTAN KÉT HÉTTEL, ILLETVE SZÚKSÉG SZERINT ÚJRA HÚZD MEG A CSAVAROKAT.

ID LAP SAMPAI BERSIH DENGAN KAIN LEMBAR HANYA GUNAKAN AIR ATAU PEMBERSIH LEMBUT. LAP KERING DENGAN KAIN BERSIH. JAUHKAN DARI LINGKUNGAN YANG LEMBAB. UNTUK STABILITÁS SYANG LEBIH BAIK, KENCANGKAN KEMBALI SERKUP DUA MINGGU SETELAH PERAKITAN DAN SAAT DIPERLUKAN.

IT PULIRE CON UN PANNO UMIDO. UTILIZZARE SOLTANTO ACQUA O UN DETERGENTE DELICATO. ASCIUGARE CON UN PANNO PULITO. NON ADATTO PER AMBIENTI UMIDI. PER OTTENERE UNA MAGGIORE STABILITÁ SI CONSIGLIA DI STRINGERE NUOVAMENTE LE VITI CIRCA DUE SETTIMANE DOPO L'ASSEMBLAGGIO O QUANDO NECESSARIO. LT VALVITI DEGANA SLUOSTE: VALVITI TIK VANDENIU ARBA SILPNIU VALIKLIU. NUSAUSINTI ŠVARIA ŠLUOSTE: VALVITI TIK VANDENIU ARBA SILPNIU VALIKLIU. NUSAUSINTI ŠVARIA ŠLUOSTE: NELAIKYTI DRĒGNOJE VIETOJE. DIDESNIAM STABILUMU UŽTIKRINTI, VEL PRIVERŽKITE VARŽTUS MAŽDAJO PO DVIETUJ SAVAIĆIŲ PO SURINKIMO IR KAI REIKIA.

LV NOSLAUKIET TĪRU AR MITRU DRĀNU. LIETOJIET TIKAI ŪDENI VAI SAUDZĪGU TĪRĪSĀNAS LŪDZEKLI. NOSLAUKIET SAUSU AR TĪRU DRĀNU. NENOVIETOJIET MITRĀ VIETĀ. LAI NODROŠINĀTU LABĀKU STABAUS JAR TĪRU DRĀNU. NENOVIETOJIET MITRĀ VIETĀ. LAI NODROŠINĀTU LABĀKU SAUSU AR TĪRU DRĀNU. NENOVIETOJIET MITRĀ VIETĀ. LAI NODROŠINĀTU LABĀKU STABAUS JAR TĪRU DRĀNU. NENOVIETOJIET MITRĀ VIETĀ. LAI NODROŠINĀTU LABĀKU STABAUS JAR TŪRU DRĀNU. NENOVIETOJIET MITRĀ VIETĀ. LAI NODROŠINĀTU LABĀKU STABAUS JAR TŪRU DRĀNU. NENOVIETOJIET MITRĀ VIETĀ. LAI NODROŠINĀTU LABĀKU STABAUS JAR TŪRU DRĀNU. NENOVIETOJIET MITRĀ VIETĀ. LAI NODROŠINĀTU LABĀKU STABAUS JAR TŪRU DRĀNU. NENOVIETOJIET MITRĀ VIETĀ. LAI NODROŠINĀTU LABĀKU STABA

I PO POTREBI. SE TORKA RENT MED EN FUKTIG TRASA. ANVÄND ENDAST VATTEN ELLER ETT MILT RENGÖRINGSMEDEL TORKA TORRT MED EN REN TRASA. HÅLL PÅ AVSTÅND FRÅN FUKTIGA MILJÖER. FÖR ÖKAD STABILITET, DRA ÅT SKRUVARNA IGEN CIRKA TVÅ VECKOR EFTER MONTERING SAMT VID BEHOV.

VECKOR EFTER MONTERING SAMT VID BEHOV. SI OČISTITE Z VLAŽNO KRPO. UPORABITE LE VODO ALI BLAGO ČISTILO. OBRIŠITE S ČISTO KRPO. HRANITI STRAN OD VLAŽNEGA OKOLJA. ZA IZBOLJŠANO STABILNOST PRIBLIŽNO DVA TEDNA PO SESTAVI IN KADAR JE TO POTREBNO, PONOVNO PRIVIJTE

VIJAKE. SK UTRITE DOČISTA NAVLHĆENOU HANDRIČKOU. POUŽÍVAJTE LEN VODU ALEBO JEMNÝ ČISTIACI PROSTRIEDOK. UTRITE DOSUCHA ČISTOU HANDRIČKOU. NEVYSTAVUJTE VLHKÉMU PROSTREDIU. AK CHCETE ZVÝŠIŤ STABILITU VÝROBKU,

PRIBLIŽNE DVA TÝŽDNE PO JEHO MONTÁŽI ZNOVU PRITIAHNITE SKRUTKY. POSTUP

PRIBLIZINE DVA 17/20NE PO JEHO MONIAZI ZNOVO PRITIAHNITE SKROTKY. PUSTUP POPAKUJTE PODICA POTREBY.

TR NEML BIR BEZLE SILEREK TEMIZLEYIN. SADECE SU YA DA YUMUŞAK BIR DETERJAN KULLANIN. TEMIZ BIR BEZLE KURULUAYIN. NEMLİ ORTAMLARDAN UZAK TUTUN. SAĞLAMLIK SAĞLAMAK İÇIN KURULUMDAN IKİ HAFTA SONRA VE GEREKTİKÇE VIDALARINI VENİDEN SIKIN.

USA WIPE CLEAN WITH A DAMP CLOTH. USE ONLY WATER OR A MILD CLEANER. WIPE DEY WITH A CLEAN CLOTH. KEEP AWAY FROM HUMID ENVIRONMENT, FOR INCREASED STABILITY, RE-TIGHTEN THE SCREWS ABOUT TWO WEEKS AFTER ASSEMBLY AND WHEN NECESSARY.

WHEN NECESSARY. YN LAU SACH BÀNG KHÂN VÀI ÂM. CHỈ DÙNG NƯỚC HOẠC CHÁT TÂY RỬA NHE. LAU KHỔ BẰNG KHÂN VÀI SẠCH. TRÁNH XA MỚI TRƯỜNG ÂM ƯỚT. ĐỂ TĂNG ĐỘ ÔN ĐÍNH, HÂY SIỆT CHẬT LẠI CÁC VÍT KHOẢNG HAI TUÂN SAU KHI LẬP RÁP VÀ KHI CÂN THIẾT.

こAMAZDIETE TE BIAES TIEPITOV AYO EBAOMAAES META TH SYNAPMONOFHEH KAI OTIOTEE INIA ATLAPATHTO

JP 温らせた布で水拭きしてください。水または中性洗剤を使用してください。清潔な布でから
拭きしてください。湿潤環境を避けてください。とかしっかり安定させるためには、組み立てか
らおよそ2週間後あよん必要に応じてネジを締め直してください。
KR 3은 천으로 닦りは低付 청소ら세요. 불이나 순한 세정제만을 사용하세요. 깨끗砂 ゼロ르 물기 없이 닦いけれ相요. 合한 환경에서 열리 하세요. 안정성을 높이라면 조립한 시절에서 약 2주 후에 그리고 필요할 때마다 나사를 다시 조이세요.
KZ 月ЫMKOJI MATAMEH CYPTIH3. CV HEMECE ※WMCAK TASAPTKЫШТЫ FAHA ПАЙДАЛАНЫҢЫЗ. ТАЗА МАТАМЕН СУРТІНІЗ. ЫЛҒАЛДЫ ОРТАДАН АУЛАҚ VCTAҢЫЗ. TYPAKTЫЛЫКТЫ APTTЫРУ YUIIH ҚҰРӨСТЫРУДАН КЕЙН ЕКІ АПТАДАН COҢ ЖӨНЕ ҚАЖЕТ БОЛҒАН ЖАҒДАЙДА БҰРАНДАЛАРДЫ ҚАЙТА ҚАТАЙТЫП КОЙЫНЫЗ

PAGE 2/17

297mm-





Lynx Designers & Creators Pvt. Ltd.

A: A-01 & 02, Sector-67, Noida (U.P.) 201 301

S: 91-120-4525555 STD Code: 0120

E-mail: info@lynxdesigners.com

Web: www.lynxdesigners.com

 Brand:
 Page:
 Size:
 Date:
 Customer:
 File Location:

 Tag
 1
 08-10-21
 H&M
 F:\Jaswant\Lynx Designers\H&M\HOME96027.cdr

Design: Jaswant Merch: Ritu/Neeraj

Design: Jaswant Merch: Kitu/Neeraj Manufacturers of :

Hang Tags & Graphic Tags • Printed Labels • Woven Labels • Paper & PVC Stickers • UPC Tickets • Tissue Papers • Button Bags • Inserts • Fancy Packaging Boxes • Belly Bands • Pocket Flashers • Self Adhesive Stickers etc.

Save a tree. Don't print this e-mail unless it's really necessa

This is confidential information of LYNX and/or its affiliates, and may not be disclosed to third parties or used other then as directed by the disclosing party. The intellectual property contained here in may not be altered, copied, sold or used without permiss

HOME96027 FOLDER SEATING AND TABLE ASSEMBLY INSTRUCTION 148,5X210MM

ARTWORK


Printing Inks :

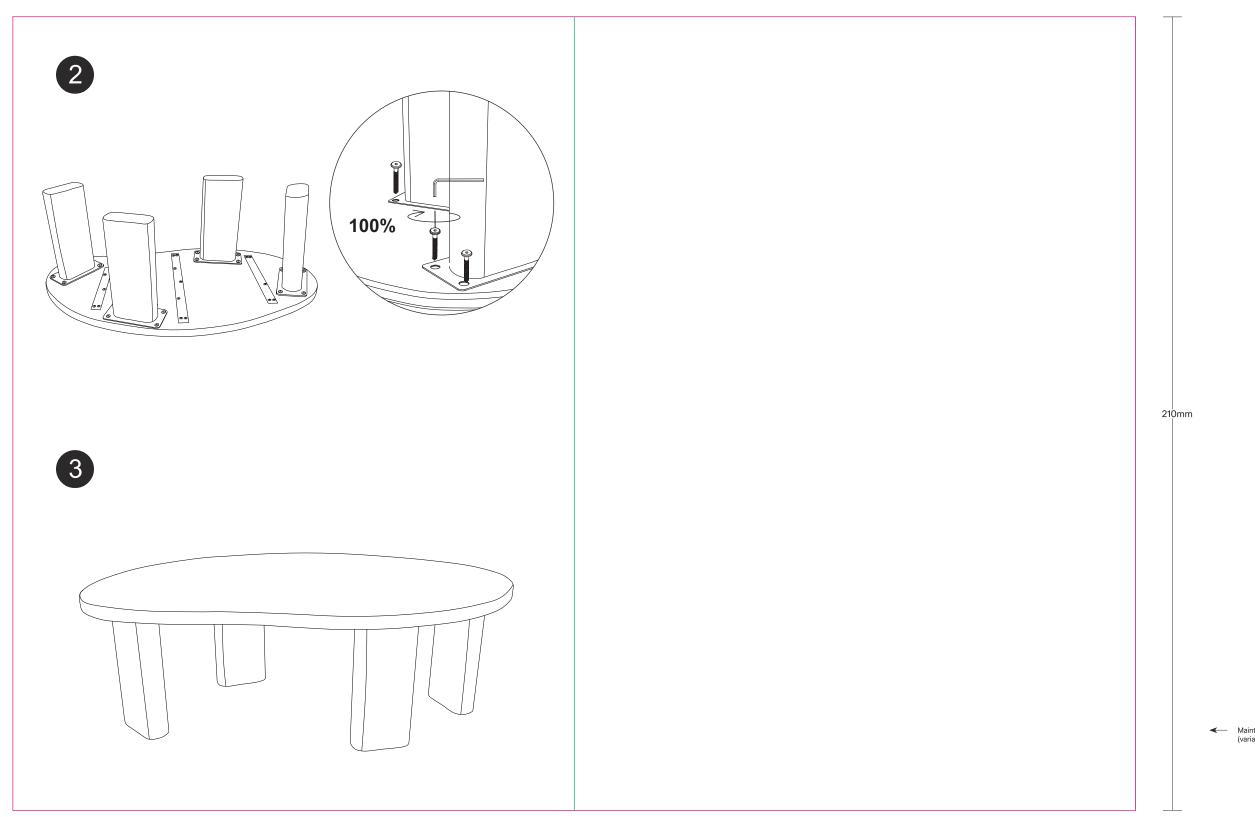
CREATION DATE: 210105 LATEST CHANGE: 210818

SHEET 2

Motel Sofa Table

Back







Non- Printing Inks : DIE LINE

Lynx Designers & Creators Pvt. Ltd.

A: A-01 & 02, Sector-67, Noida (U.P.) 201 301

9: 91-120-4525555 STD Code: 0120

E-mail: info@lynxdesigners.com

Web: www.lynxdesigners.com

Brand: Size : 08-10-21

Merch: Ritu/Neeraj

Design: Jaswant

Customer: H&M

File Location :

Design: Jaswant Merch: Ritu/Neeraj Manufacturers of :

Hang Tags & Graphic Tags • Printed Labels • Woven Labels • Paper & PVC Stickers • UPC Tickets • Tissue Papers • Button Bags • Inserts • Fancy Packaging Boxes • Belly Bands • Pocket Flashers • Self Adhesive Stickers etc.

PAGE 2/17

Save a tree. Don't print this e-mail unless it's really necessary.

HOME96027 FOLDER SEATING AND TABLE ASSEMBLY INSTRUCTION 148,5X210MM

ARTWORK

Printing Inks :

CREATION DATE: 210105 LATEST CHANGE: 210818

Pictogram placement. (For assembly instruction remove when not needed)

SHEET 2

Motel Sofa Table

